The Fine Art of Composite Doors















HARMONY GLASS RANGE



GEORGI CLARKE'S





CONTENTS


- **OUR HERITAGE**
- TRADITIONAL RANGE
- HARMONY GLASS RANGE 22
- 24 **COTTAGE RANGE**
- 32 **CONTEMPORARY RANGE**
- 42 **GEORGE CLARKE'S TOP TIPS**
- **BACK DOORS**
- Truedor Ranges
- Truedor Glass Patterns 45
- Hardware & Accessories
- Contemporary Bar Handles
- Be Truly Secure with Truedor
- 3 Star Security
- 52 5 Star Security
- Secured by Design
- Frame Options & Details
- Sidepanels & Toplights
- Design your own Truedor
- Colours & Finishes

HARDWARE & ACCESSORIES

56

DESIGN YOUR OWN TRUEDOR





COLOURS & FINISHES



2

3

OUR HERITAGE FOUNDED IN 1958

THE FINE ART OF COMPOSITE DOORS

"FOR OVER 35 YEARS, IG DOORS, THE COMPANY BEHIND TRUEDOR, HAS MANUFACTURED THE FINEST QUALITY DOORS USING TRIED AND TRUSTED TECHNIQUES THAT ARE PASSED ON BY EXPERIENCED, SKILLED PROFESSIONALS"



Truedor is a range of strong, long lasting and affordable GRP composite doors. We choose to work with GRP composite material because it is robust, it won't warp and delivers the same aesthetic appeal as timber but with none of the disadvantages. Why use anything else? Across all our collections, our quality front door styles can be coloured and finished to your personal specification.







Our fully trained staff take great pride in every door-set produced in our factory and are trusted to ensure that nothing leaves the premises without meeting strict quality criteria and undergoing thorough testing.

IG was founded in South Wales in 1958 and Composite Door production began in 1979. Between 1979 and 2018 we manufactured and supplied an extensive range of high performance external door-sets from our manufacturing facility in Cwmbran, before moving to a brand new high-tech facility in Blackwood.

Ongoing investment in our manufacturing facility, including the purchase of some of the most advanced production equipment in the UK will continue to spearhead our growth.

We continue to be industry leaders by providing a flexible and cost-effective product range backed by our exemplary service record and years of experience.

We have the confidence to offer all our standard GRP composite doors with a ten year manufacturers guarantee... but when you have been in the business for as long as we have, our products come with far more... they are backed by our enviable reputation.

TRULY FRIENDLY TO THE ENVIRONMENT

IG Doors, the company behind Truedor, recognises its important role in conserving the environment for future generations and aims to pursue a sound environmental strategy through the implementation of its environmental policy and by setting annual environmental objectives and targets.

The responsibility for implementing the environmental policy lies with the management team, assisted by employees at all levels.

The Company encourages staff training and development to ensure that commitment to the policy can be fulfilled. The main aspects of the Company's strive for environmental excellence include:

- the prevention of pollution
- a reduction in energy consumption
- a reduction in waste generation
- an increase in the use of sustainable materials

IG Doors Ltd achieved certificate BS EN ISO 14001.

GEORGE CLARKE INTRODUCES THE



TRADITIONAL RANGE

Whether you live on a Victorian terrace or a modern development, your home is as individual as you are and deserves a front door that makes a unique statement about you. By choosing a modern, composite door you can benefit from a vast range of styles, colours, glass options and handles, and what's more, every door is made to measure.

GEORGE CLARKE
BRAND AMBASSADOR FOR
TRUEDOR COMPOSITE DOORS

TRADITIONAL RANGE



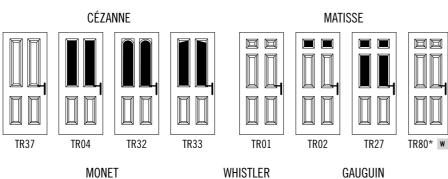
There is something of the traditionalist in all of us, as we celebrate the strengths of British culture such as art, design and manufacturing in the furnishing of our homes. Crafted in Britain, all our Traditional doors are finished to perfection.

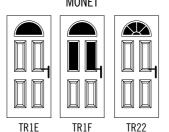
From the style and colour to the choice of glass and handles, you can select from an impressive array of options to create your own bespoke door.

Knowing where to start in choosing the right door for you can be a daunting prospect, but with Truedor, it's easy.

The Truedor online door designer is a stepby-step guide to designing your bespoke Truedor. First choose a door style, then play with different glazing and colour options until the online designer even enables you to view your preferred door on an image of your own home.

The different door styles in the Traditional range marry timeless elegance and classic design. From the beautifully understated, four panel Cézanne to the striking and robust Rembrandt, these versatile doors suit a wide variety of homes.

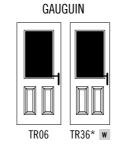




REMBRANDT



TR1G

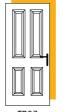





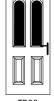
GLAZING IS A KEY FEATURE
OF ANY FRONT DOOR, AND
THE TRUEDOR RANGE OF
TRADITIONAL DOORS IS NO
EXCEPTION. IT HAS A VAST
ARRAY OF GLAZING OPTIONS
AVAILABLE FOR YOU TO
CHOOSE FROM.




TR94











CÉZANNE

WOODSTAIN FINISHES ~

TRADITIONAL

RANGE

ROSEWOOD

GOLDEN OAK

STANDARD COLOURS ~

JET BLACK

STEEL BLUE

TRAFFIC WHITE

SIGNAL RED

PINE GREEN

HERITAGE COLOURS ✓

CHARTWELL GREEN

LARKSPUR

SLATE GREY

BRUNSWICK

GREEN

CAMOUFLAGE

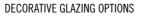
CREAM

DESERT SAND

WINE RED

ANTHRACITE GREY BROWN BLACK

CHOOSE YOUR OWN RAL COLOUR \checkmark





Bevel


Diamonds





Coloured Diamonds (Red shown)





Elegance



Traditional

(Grey only)

Harmony (Chartwell

Green shown)



Linear



Reflections



Retro (Blue shown)

AVAILABLE GLAZING

TR04 Bevel Diamonds / Clear / Coloured Diamonds / Diamond Cut / Diamond Lead / Elegance / Flair / Harmony / Linear / Obscure / Prairie / Reflections / Retro / Square Lead / Traditional Etch

Prairie



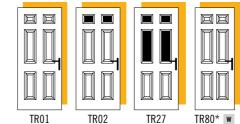
- TR32 Bevel Diamonds / Coloured Diamonds / Clear / Diamond Lead / Flair / Obscure / Retro / Square Lead / Traditional Etch
- TR33 Bevel Diamonds / Coloured Diamonds / Clear / Diamond Lead / Flair / Obscure / Retro / Square Lead / Traditional Etch



- Coloured Diamonds available in Red, Blue, Green and Black. Choice of backing glass: Stippolyte, Minster and Satin style, please see page 45 for more details.
 - ▼ Retro available in Red, Blue, Green and Black.
 - ▲ Harmony available in various colours, please see page 22 for more details.
 - Available with matching frame colour, please see page 54 for more details. NOTE: Due to the difference of materials we cannot guarantee an exact match in colour or texture of stained or painted doors to these foiled frames.
 - Available as Secured by Design, see page 53 for more details.







TRADITIONAL RANGE

MATISSE

WOODSTAIN FINISHES V

ROSEWOOD

GOLDEN OAK

STANDARD COLOURS ~

JET BLACK

STEEL BLUE

TRAFFIC WHITE

SIGNAL RED

PINE GREEN

HERITAGE COLOURS ✓



LARKSPUR

SLATE GREY

CREAM

> BRUNSWICK GREEN

DESERT SAND

CAMOUFLAGE

BROWN BLACK

WINE RED

ANTHRACITE GREY

CHOOSE YOUR OWN RAL COLOUR ~



DECORATIVE GLAZING OPTIONS



Bevel

Diamonds









Diamond Cut



Elegance



Gibson

Traditional Etch (Grey only)



Harmony (Chartwell Green shown)



Prairie





Reflections



(Black shown)

Retro

AVAILABLE GLAZING

Harmony (Chartwell Green shown)

TR02 Bevel Diamonds / Clear / Coloured Diamonds /
Diamond Cut / Diamond Lead / Elegance / Gibson /
Harmony / Obscure / Prairie / Reflections / Retro / Square Lead / Traditional Etch

TR27 Bevel Diamonds / Clear / Coloured Diamonds / Diamond Cut / Diamond Lead / Elegance / Gibson / Harmony / Obscure / Prairie / Reflections / Retro / Square Lead





- Coloured Diamonds available in Red, Blue, Green and Black. Choice of backing glass: Stippolyte, Minster and Satin style, please see page 45 for more details.
- ▼ Retro available in Red, Blue, Green and Black.
- ▲ Harmony available in various colours, please see page 22 for more details.
- ☐ Available with matching frame colour, please see page 54 for more details. NOTE: Due to the difference of materials we cannot guarantee an exact match in colour or texture of stained or painted doors to these foiled frames.
- Available as Secured by Design, see page 53 for more details.
- Specially designed to suit narrow openings, see page 54 for details.
- w Available in White only.





TRADITIONAL RANGE

MONET

WOODSTAIN FINISHES V

ROSEWOOD

GOLDEN OAK

STANDARD COLOURS ~

JET BLACK

STEEL BLUE

TRAFFIC WHITE

SIGNAL RED

PINE GREEN

HERITAGE COLOURS ✓



LARKSPUR

CREAM

BRUNSWICK

GREEN

CAMOUFLAGE BEIGE

SILVER GREY

BROWN BLACK

SLATE GREY


DESERT SAND

WINE RED


ANTHRACITE GREY

CHOOSE YOUR OWN RAL COLOUR ~





Bevel



Coloured Diamonds (Red shown)









Retro (Black shown) ▼



Prairie



Reflections



TR1E Bevel Diamonds / Clear / Coloured Diamonds / Diamond Cut / Elegance / Gibson / Harmony / Obscure / Prairie / Reflections / Retro

TR1F Bevel Diamonds / Clear / Coloured Diamonds / Diamond Cut / Elegance / Gibson / Harmony / Obscure / Prairie / Reflections / Retro

TR22 Clear / Obscure




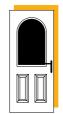


• Coloured Diamonds available in Red, Blue, Green and Black. Choice of backing glass: Stippolyte, Minster and Satin style, please see page 45 for more details.

TR22

- ▼ Retro available in Red, Blue, Green and Black.
- ▲ Harmony available in various colours, please see page 22 for more details.
- Available with matching frame colour, please see page 54 for more details. NOTE: Due to the difference of materials we cannot guarantee an exact match in colour or texture of stained or painted doors to these foiled frames.
- Available as Secured by Design, see page 53 for more details.





R29

TRADITIONAL RANGE

WHISTLER

WOODSTAIN FINISHES V

ROSEWOOD

P. B.

GOLDEN OAK

STANDARD COLOURS $\,\,\,\,\,\,\,\,$

JET Black

STEEL BLUE

TRAFFIC WHITE

SIGNAL RED

PINE Green

HERITAGE COLOURS ✓

CHARTWELL GREEN

LARKSPUR BLUE

SLATE GREY

BRUNSWICK GREEN

CREAM

10030

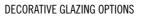
DESERT SAND CAMOUFLAGE BEIGE

WINE RED SILVER GREY

BROWN BLACK

ANTHRACITE GREY

CHOOSE YOUR OWN RAL COLOUR >











.....





AVAILABLE GLAZING

TR29 Clear / Diamond Cut / Elegance / French / Obscure / Reflections / Retro

- ▼ Retro available in Red, Blue, Green and Black.
- Available with matching frame colour, please see page 54 for more details. NOTE: Due to the difference of materials we cannot guarantee an exact match in colour or texture of stained or painted doors to these foiled frames.
- Available as Secured by Design, see page 53 for more details.



GAUGUIN

WOODSTAIN FINISHES V

ROSEWOOD

GOLDEN OAK

STANDARD COLOURS ~

JET BLACK STEEL BLUE

TRAFFIC WHITE

SIGNAL RED

PINE GREEN

HERITAGE COLOURS ✓

CHARTWELL GREEN

LARKSPUR

CREAM

BRUNSWICK

GREEN

CAMOUFLAGE BEIGE

SILVER GREY

BROWN BLACK

SLATE GREY

DESERT SAND

WINE RED

ANTHRACITE GREY



DECORATIVE GLAZING OPTIONS



Bevel Diamonds

French (Clear only)



TR36* w

Diamond Cut

Touch of Privacy (For white doors only)







Traditional Etch (Grey only)

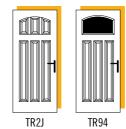
AVAILABLE GLAZING

Retro (Blue shown)
▼

TR06 Bevel Diamonds / Clear / Diamond Cut / Diamond Lead / Elegance / French / Linear / Obscure / Reflections / Retro / Square Lead / Touch of Privacy / Traditional Etch

TR36 Clear / Diamond Lead / Obscure / Square Lead

- ▼ Retro available in Red, Blue, Green and Black.
- Available with matching frame colour, please see page 54 for more details. NOTE: Due to the difference of materials we cannot guarantee an exact match in colour or texture of stained or painted doors to these foiled frames.
- Available as Secured by Design, see page 53 for more details.
- * Specially designed to suit narrow openings, see page 54 for details.
- w Available in White only.



TRADITIONAL RANGE

REMBRANDT

WOODSTAIN FINISHES ~

ROSEWOOD

STANDARD COLOURS ~

JET BLACK

STEEL BLUE

GOLDEN OAK

TRAFFIC WHITE

SIGNAL RED

PINE GREEN

HERITAGE COLOURS ✓

CHARTWELL GREEN

LARKSPUR

CREAM

SLATE GREY

BRUNSWICK

GREEN

CAMOUFLAGE BEIGE

WINE

DESERT SAND

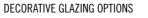
RED

SILVER GREY

BROWN BLACK

ANTHRACITE GREY

CHOOSE YOUR OWN RAL COLOUR ~





Dorchester



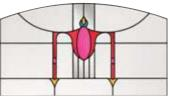
Numbers (Deep Red & Dark Blue shown)



Reflections



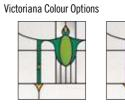
Simplicity



Victoriana Red



Victoriana Blue





Victoriana Green Victoriana Purple




TR94 Clear / Dorchester / Numbers / Obscure / Reflections / Simplicity / Victoriana

Available with matching frame colour, please see page 54 for more details. NOTE: Due to the difference of materials we cannot guarantee an exact match in colour or texture of stained or painted doors to these

Available as Secured by Design, see page 53 for more details.







TRADITIONAL RANGE

DA VINCI

WOODSTAIN FINISHES V

ROSEWOOD

STANDARD COLOURS ~

JET BLACK

STEEL BLUE

GOLDEN OAK

TRAFFIC WHITE

SIGNAL RED

PINE GREEN

HERITAGE COLOURS ✓



LARKSPUR

CREAM

SLATE GREY

BRUNSWICK

GREEN

SILVER GREY

BROWN BLACK

DESERT SAND

CAMOUFLAGE BEIGE

WINE RED

ANTHRACITE GREY

CHOOSE YOUR OWN RAL COLOUR ~





Diamond Cut





Reflections



AVAILABLE GLAZING

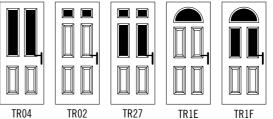
TR1G Clear / Obscure / Diamond Cut / Prairie / Reflections / Simplicity

- Available with matching frame colour, please see page 54 for more details. NOTE: Due to the difference of materials we cannot guarantee an exact match in colour or texture of stained or painted doors to these foiled frames.
- Available as Secured by Design, see page 53 for more details.





Making these doors even more special is the fact that each decorative glass panel has been hand crafted with



DECORATIVE GLAZING OPTIONS







Harmony (Clear shown)



Harmony (Silver Grey shown)



Harmony (Silver Grey shown)



TR04 Silver Grey



TR02 Chartwell Green



TR27 Larkspur Blue



TR1E Chartwell Green



TR1F Larkspur Blue

AVAILABLE GLAZING

Clear option available for use with any other door colour.

All these designs feature an obscure stippolyte style pattern for easy matching sidelights and toplights, please see page 45 for more information.

□ Available with matching frame colour, please see page 54 for more details. NOTE: Due to the difference of materials we cannot guarantee an exact match in colour or texture of stained or painted doors to these foiled frames.

HARMONY COLOURS ~

CHARTWELL GREEN

LARKSPUR

GEORGE CLARKE INTRODUCES THE



COTTAGE RANGE



Character properties are perennially popular among home buyers who are looking for a piece of history. These period properties usally offer original features which their owners seek to preserve. Even when looking to renovate or improve these



Country cottages are renowned for oozing charm whilst affording a warm welcome. From their flagstone floors and cast-iron fireplaces through to their tightly thatched roofs and sturdy garden gates, the typical British cottage is a byword for expert craftsmanship.

Great care must be taken in restoring and maintaining cottages to retain their unique nature, with owners becoming the custodians of their past and future. Salvage yards can be a gold mine for reclaimed fittings and furnishings such as Victorian radiators and aged railway sleepers.

But finding entire sets of matching windows or original front doors of any quality is practically impossible.

With the Cottage range, Truedor makes it possible to put a totally modern door on to any character property in both urban and rural environments.

The Turner door is available in several different styles; choose from our wide variety of colours, and wood stains along with a great choice of glass options.

It is finished with a classic 'tongue and

The Cottage range brings a sense of the countryside to any home and with a solid

groove' appearance, reminiscent of a sturdy cottage door.

wood-look finish, delivers substance without losing any of the style.

TURNER





COTTAGE

RANGE

TURNER

WOODSTAIN FINISHES V

ROSEWOOD

GOLDEN OAK

STANDARD COLOURS ~

JET BLACK

STEEL BLUE

TRAFFIC WHITE

SIGNAL RED

PINE GREEN

HERITAGE COLOURS ✓

CHARTWELL GREEN

LARKSPUR

SLATE GREY

GREEN

CREAM

BRUNSWICK

DESERT SAND

CAMOUFLAGE BEIGE

WINE RED

SILVER GREY

ANTHRACITE GREY

BROWN BLACK

CHOOSE YOUR OWN RAL COLOUR ~



THE FINE ART OF COMPOSITE DOORS



Available in a variety of styles, with a great choice of

glazing options, the Turner has a 'tongue and groove' effect which is reminiscent of a farmhouse door. It brings a distinct rural feel to any property.

DECORATIVE GLAZING OPTIONS





Diamond Cut







Touch of Privacy (For white doors only)



Traditional Etch (Grey only)

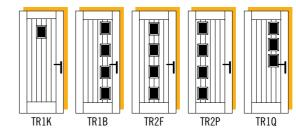
AVAILABLE GLAZING

Retro (Blue shown) ▼

French (Clear only)

TR1J Bevel Diamonds / Clear / Diamond Cut / Diamond Lead / Elegance / French / Linear / Obscure / Reflections / Retro / Square Lead / Touch of Privacy / Traditional Etch

- ▼ Retro available in Red, Blue, Green and Black.
- ☐ Available with matching frame colour, please see page 54 for more details. NOTE: Due to the difference of materials we cannot guarantee an exact match in colour or texture of stained or painted doors to these foiled frames.
- Available as Secured by Design, see page 53 for more details.



COTTAGE RANGE

TURNER

WOODSTAIN FINISHES V

ROSEWOOD

STANDARD COLOURS ~

JET BLACK

STEEL BLUE

GOLDEN OAK

TRAFFIC WHITE

SIGNAL RED

PINE GREEN

HERITAGE COLOURS ~



LARKSPUR

SLATE GREY

GREEN

CREAM

BRUNSWICK

DESERT SAND

CAMOUFLAGE BEIGE

BROWN BLACK

WINE RED

SILVER GREY

ANTHRACITE GREY

CHOOSE YOUR OWN RAL COLOUR ~















Retro (Black shown) ▼



Traditional Etch (Grey only)

AVAILABLE GLAZING

- TR1K Clear / Diamond Cut / Elegance / Obscure / Prairie / Reflections / Retro / Traditional Etch
- TR1B Clear / Diamond Cut / Elegance / Obscure / Prairie / Reflections / Retro / Traditional Etch
- TR2F Clear / Diamond Cut / Elegance / Obscure / Prairie / Reflections / Retro / Traditional Etch
- TR2P Clear / Diamond Cut / Elegance / Obscure / Prairie / Reflections / Retro / Traditional Etch
- TR1Q Clear / Diamond Cut / Elegance / Obscure / Prairie / Reflections / Retro / Traditional Etch

- ▼ Retro available in Red, Blue, Green and Black.
- ☐ Available with matching frame colour, please see page 54 for more details. NOTE: Due to the difference of materials we cannot guarantee an exact match in colour or texture of stained or painted doors to these foiled frames.
- Available as Secured by Design, see page 53 for more details.



TURNER

WOODSTAIN FINISHES V



GOLDEN OAK

STANDARD COLOURS ~



STEEL BLUE

TRAFFIC WHITE

SIGNAL RED

LARKSPUR

SLATE GREY

BRUNSWICK

GREEN

CAMOUFLAGE BEIGE

SILVER GREY

BROWN BLACK

PINE GREEN

CHARTWELL GREEN

CREAM

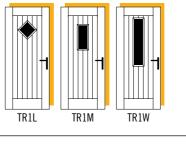
HERITAGE COLOURS ✓





- ☐ Available with matching frame colour, please see page 54 for more details. NOTE: Due to the difference of materials we cannot guarantee an exact match in colour or texture of stained or painted doors to these foiled frames.
- Available as Secured by Design, see page 53 for more details.

Traditional Etch (Grey only)





A natural wood effect door for added authenticity,

DECORATIVE GLAZING OPTIONS





Bevel

Diamonds






Retro (Blue shown)







Gibson



Traditional Etch (Grey only)

WINE RED

DESERT SAND

ANTHRACITE GREY

CHOOSE YOUR OWN RAL COLOUR ~

AVAILABLE GLAZING

Linear

- TR1L Clear / Obscure / Simplicity / Traditional Etch
- TR1M Bevel Diamonds / Clear / Elegance / Obscure / Traditional Etch /

Prairie

Reflections

TR1W Bevel Diamonds / Clear / Diamond Cut / Diamond Lead / Elegance / Flair / Gibson / Linear / Obscure / Prairie / Reflections / Retro / Square Lead / Traditional Etch

GEORGE CLARKE INTRODUCES THE



There has been a significant number of new homes built over the last 50 years. Often, these more modern homes need doors and windows that are in keeping with the surrounding architecture. There is an increasing number of exciting, contemporary doors available to homeowners looking to give their house a clean, fresh look. These ultra-new door styles provide instant sophistication to a home.

The Contemporary Range for a truly modern door. Your front door provides the best security for your castle. It protects you from the extremes of British weather and should offer true durability.

Choosing a new front door is a decision you may only make once for in your home and you need to make it with confidence.

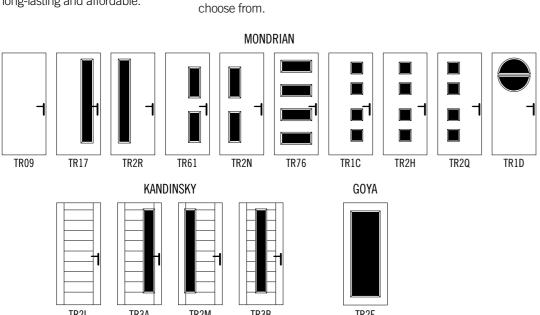
Every door in the Truedor range is made from GRP glass-reinforced polymer. This material is strong, long-lasting and affordable.

Aside from those benefits, there are many practical reasons why we choose to work with it. GRP composite won't warp or split and can combine traditional wood aesthetics with low maintenance technology. With none of the disadvantages of timber but the same aesthetic appeal, why would we use anything else?

Across the exquisite Mondrian and Goya collections in the Truedor Contemporary range, there are many smart door styles to frame can compliment a contemporary door style and allow more light into the hallway. If a Contemporary door style feels like a radical departure for you, try the Truedor online door designer to test out the Mondrian and Goya in different colours. Add one of the many different glass options that are available to see how, with your own personal touch, a

Contemporary door can suit your home.

Side and top panels surrounding your door





CONTEMPORARY RANGE







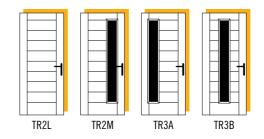


The stylish Kandinsky door provides instant sophistication to any home. This contemporary door is available with left, right or centred contemporary glazed panels, or can be ordered as a solid door for complete privacy.

Which one will you choose?



THE FINE ART OF COMPOSITE DOORS



CONTEMPORARY

KANDINSKY

WOODSTAIN FINISHES ~

ROSEWOOD

GOLDEN OAK

STANDARD COLOURS \checkmark

JET BLACK

STEEL Blue

TRAFFIC WHITE

SIGNAL RED

LARKSPUR

PINE GREEN

HERITAGE COLOURS ✓

CHARTWELL GREEN

SLATE GREY

CREAM

BRUNSWICK GREEN

DESERT SAND

CAMOUFLAGE BEIGE

> SILVER GREY

BROWN BLACK

WINE RED

ANTHRACITE GREY

CHOOSE YOUR OWN RAL COLOUR \checkmark








AVAILABLE GLAZING

TR3A Clear / Obscure / Linear TR3B Clear / Obscure / Linear

TR2M Clear / Obscure / Linear

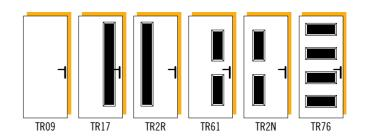
- \blacktriangledown Retro available in Red, Blue, Green and Black.
- ☐ Available with matching frame colour, please see page 54 for more details. NOTE: Due to the difference of materials we cannot guarantee an exact match in colour or texture of stained or painted doors to these foiled frames.
- Available as Secured by Design, see page 53 for more details.



With a selection of smart styles to choose from, the Mondrian is the definition of modernity. This door makes a focal point of its stunning geometric glazing, providing even more kerb appeal for your home.



THE FINE ART OF COMPOSITE DOORS



CONTEMPORARY

MONDRIAN

WOODSTAIN FINISHES ~

ROSEWOOD

GOLDEN OAK

STANDARD COLOURS \checkmark

JET Black

STEEL BLUE

TRAFFIC WHITE

SIGNAL RED

PINE GREEN

HERITAGE COLOURS ✓

CHARTWELL GREEN

LARKSPUR BLUE

CREAM

SLATE GREY

BRUNSWICK GREEN

> SILVER GREY

BROWN BLACK

VILLOW

DESERT SAND

CAMOUFLAGE BEIGE

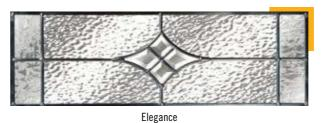
WINE RED

超越

ANTHRACITE GREY

CHOOSE YOUR OWN RAL COLOUR \checkmark







Reflections



Linear



TR17 Clear / Linear / Obscure


TR2R Clear / Linear / Obscure

TR61 Clear / Obscure

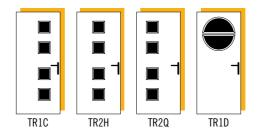
TR2N Clear / Obscure

TR76 Clear / Elegance / Obscure / Reflections / Retro

- ▼ Retro available in Red, Blue, Green and Black.
- ☐ Available with matching frame colour, please see page 54 for more details. NOTE: Due to the difference of materials we cannot guarantee an exact match in colour or texture of stained or painted doors to these foiled frames.
- Available as Secured by Design, see page 53 for more details.







CONTEMPORARY

MONDRIAN

WOODSTAIN FINISHES V

ROSEWOOD

GOLDEN OAK

STANDARD COLOURS ~

JET BLACK

STEEL BLUE

TRAFFIC WHITE

SIGNAL RED

PINE GREEN

HERITAGE COLOURS ✓



LARKSPUR

SLATE GREY

SILVER GREY

BROWN BLACK

CREAM

> BRUNSWICK GREEN

DESERT SAND

CAMOUFLAGE BEIGE

WINE RED

ANTHRACITE GREY

CHOOSE YOUR OWN RAL COLOUR ~



DECORATIVE GLAZING OPTIONS



Bevel Diamonds Diamond Cut







Traditional Etch (Grey only)



AVAILABLE GLAZING

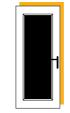
TR1C Clear / Obscure / Simplicity / Traditional Etch

TR2H Clear / Obscure / Simplicity / Traditional Etch

TR2Q Clear / Obscure / Simplicity / Traditional Etch

TR1D Bevel Diamonds / Clear / Diamond Cut / Obscure / Reflections / Retro

- ▼ Retro available in Red, Blue, Green and Black.
- ☐ Available with matching frame colour, please see page 54 for more details. NOTE: Due to the difference of materials we cannot guarantee an exact match in colour or texture of stained or painted doors to these foiled frames.
- Available as Secured by Design, see page 53 for more details.



CONTEMPORARY

GOYA

WOODSTAIN FINISHES V

ROSEWOOD

GOLDEN OAK

STANDARD COLOURS ~

JET BLACK

STEEL BLUE

TRAFFIC WHITE

SIGNAL RED

PINE GREEN

HERITAGE COLOURS ✓

CHARTWELL GREEN

LARKSPUR

CREAM

SLATE GREY

BRUNSWICK GREEN

SILVER GREY

DESERT SAND CAMOUFLAGE BEIGE

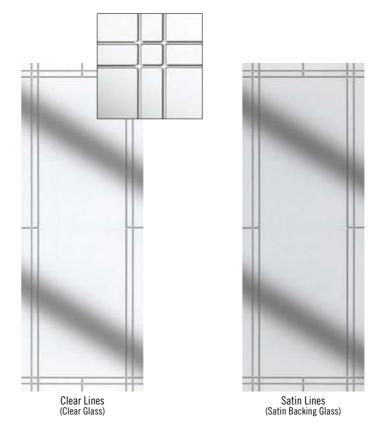
WINE RED

ANTHRACITE GREY BROWN BLACK

CHOOSE YOUR OWN RAL COLOUR ~



DECORATIVE GLAZING OPTIONS



AVAILABLE GLAZING

TR2E Clear / Clear Lines / Obscure / Satin Lines

- Available with matching frame colour, please see page 54 for more details. NOTE: Due to the difference of materials we cannot guarantee an exact match in colour or texture of stained or painted doors to these foiled frames.
- Available as Secured by Design, see page 53 for more details.



"OUTDOOR LIVING AS A CONCEPT HAS BECOME INCREDIBLY ASPIRATIONAL IN RECENT YEARS, SO WHY NOT MAKE YOUR BACK DOOR A PART OF IT?"



Passionate about encouraging people to be creative with their homes, architect and property expert, George Clarke, product ambassador for Truedor, has put together his top five

1. CREATIVE COLOUR

tips for enhancing kerb appeal.

If you're feeling adventurous, go for strong, bright colours for your front door but choose a shade that complements your own personal style and the rest of your home. If you're not feeling brave, black is always a safe bet, or opt for darker shades of blue, plum and green that will still make a design statement.

2. CLEAN LINES

Symmetry at the front of a house is always a good idea. Consider positioning plants so that there's an equal number on each side of the entrance for impact and any outdoor lighting will generally always look better in pairs.

Your front door is the face of your home - it's the first thing people see, so don't follow the

crowd, design your own and really go to town. With your front door you have more freedom

to express yourself, perhaps picking a colour that you wouldn't normally choose for your

interior walls. Changing the front door is a quick win but a real game changer in terms of how people perceive you and your home.

GEORGE CLARKE

3. FLOWER POWER

Think about stylish hanging baskets, planters and window boxes. Flowers, shrubs and greenery can really lift the entrance to a home and complement the colour and style of the front door. Make sure you water and feed them regularly to keep them in tip-top condition.

42

4. KEEP IT CLUTTER FREE

Keep doors, pathways, steps and open porches free from leaves, dust, dirt and other debris and if you've got front door mat make sure it's kept clean and looks appealing.

5. THE DETAILS MAKE THE DIFFERENCE

It's always worth investing in good quality door accessories such as letterboxes, doorknobs and knockers, and try to make sure you choose door furniture that is in keeping with the style and age of your property.

YOUR BACK DOOR CAN LOOK AS GOOD AS THE FRONT.

Back doors do not have to be simple styles, they can be as interesting as those you choose to install on the front; the range of styles is as complementary to the back of a home as it is to the front - who said you cannot have a feature door on the rear of the home?

It's time to move on – let's explore the benefits of a composite door as a product suitable for the rear of the home with the same enthusiasm as we have always done as a product suitable for the front.

Let's bring back doors to the front of our thinking.



CHOOSE ANY DOOR FROM THE TRUEDOR RANGE AS YOUR BACK DOOR



GEORGE CLARKE

Available with matching frame colour, please see page 54 for more details. NOTE: Due to the difference of materials we cannot guarantee an exact match in colour or texture of stained or painted doors to these foiled frames.

BACK DOORS

WOODSTAIN FINISHES V

ROSEWOOD

GOLDEN OAK

STANDARD COLOURS ~

JET BLACK STEEL BLUE

TRAFFIC WHITE

SIGNAL RED

PINE GREEN

HERITAGE COLOURS ~

CHARTWELL LARKSPUR BLUE

CREAM SLATE GREY
□ □

OW BRUNSWICK

DESERT SAND

CAMOUFLAGE BEIGE

WINE RED

NAME OF STREET

ANTHRACITE GREY

□

=

BROWN BLACK

CHOOSE YOUR OWN RAL COLOUR \checkmark

43

TRUEDOR RANGES

TR02

COTTAGE RANGE PAGE 24

TR1M

TR1H

TR27

TURNER

TR1E

TR1Q

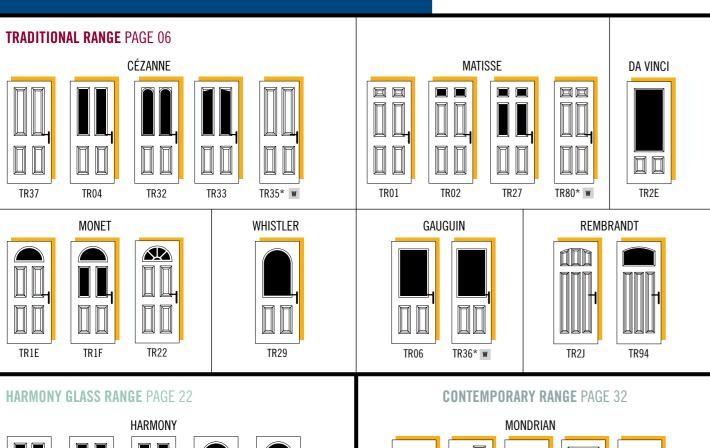
TR1K

44

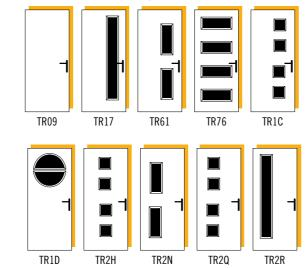


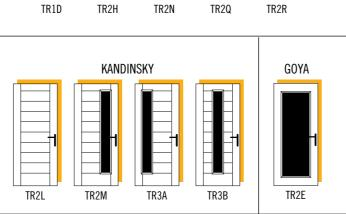
THE FINE ART OF COMPOSITE DOORS

GLASS PATTERNS









STANDARD RANGE





EXTENDED RANGE

PREMIUM EXTENDED RANGE







Truedor offer a range of clear and patterned obscure glass options, allowing privacy and maximum light into your home.



45


To match existing windows the following Pilkington glass patterns are available by special order if required.


Arctic / Autumn / Chantilly / Charcoal Sticks / Digital / Everglade / Flemish / Florielle / Mayflower / Oak / Pelerine / Taffeta / Warwick (higher prices and longer lead times may apply.)





- * Specially designed to suit narrow openings, see page 54 for details.
- w Available in White only.





DIAMOND LEAD

SQUARE LEAD

2 STAR HIGH SECURITY DOOR HANDLES



HARDWARE & ACCESSORIES

TRULY BEAUTIFUL HARDWARE

We feature fully suited hardware as standard. Our 2 Star high security door handle is an attractive looking product, which offers an ergonomic design with no compromise on grip length. The handle has been designed to protect the cylinder from attack and provides a visible and obvious deterrent to potential intruders.

The letterplate has been designed very much with aesthetics in mind with its simple but elegant styling, designed to complement any door and suited finishes with other door furniture. The construction is unique with pressed metal flaps that shroud the surround from view.

The door knockers, numerals, eyeviewer and lettering have been sensitively designed to complement the features of any external door face. Manufactured from 304 stainless steel (with the exception of the eyeviewer which is brass), the products offer ultimate corrosion resistance for ultimate performance.

GUARANTEES -PEACE OF MIND GUARANTEED

Once fitted, the doorset is guaranteed for up to ten years, depending on the finish and paint selected.



46

INLINE RANGE



INLINE 60 (60CM)



INLINE 120 (120CM)



INLINE 180 (180CM)

OFFSET RANGE




OFFSET 60 (60CM)



OFFSET 120 (120CM)



OFFSET 180 (180CM)



D HANDLE



CONTEMPORARY BAR HANDLES

- Brushed stainless steel bar handles
- Contemporary handles that create a stunning entrance door
- Austenitic stainless steel construction
- Ultimate corrosion resistance
- All our bar handles are through fixed to a matching internal handle
- Matching escutcheon and letterplate available.





INGOT KNOCKER





PROTECT YOUR HOME WITH A HIGH SECURITY TRUEDOR COMPOSITE DOOR



ALL TRUEDORS ARE FITTED WITH THE FOLLOWING AS STANDARD:

- HIGH SECURITY, STAINLESS STEEL MULTI POINT LOCKING SYSTEM
- 2 SETS OF TRIPLE HINGE BOLTS EXCLUSIVE TO TRUEDOR
- TOUGHENED SAFETY GLASS TO BS EN 12600
- 2 STAR HANDLE AND 1 STAR CYLINDER GIVING 3 STAR SECURITY
- STEEL REINFORCED FRAME
- OPTIONAL SPLIT SPINDLE

TRULY SECURE COMPOSITE DOORS

Our composite doors are fitted with high security multipoint locking systems as standard. These locks meet the requirements of PAS 23/24 and are tested in accordance with BS EN ISO 1303 Building Hardware – Cylinders for Locks.

TRIPLE HINGE-BOLTS To take the security of our composite doors to an even higher level, we also supply our specially designed dog bolt system as standard. This involves two sets of triple hinge-bolts that secure the composite door to the frame, protecting you against intruders. Designed to complement our existing high security multipoint lock.

NEW ANTI SNAP, BUMP, DRILL & PICK... Your Choice!

Secured by Design approved UAP Kinetica Kitemarked high security 3 Star Cylinder, now available across the Truedor range. The cylinder is designed and tested to ensure that if it is attacked from the outside it can still be opened from inside, ensuring that the door will continue to be secure and safe to use and will function as normal for the homeowner.







BE TRULY SECURE WITH TRUEDOR





The stylish TS007 high performance door handle is manufactured in 304 stainless steel, giving ultimate corrosion resistance and comes with a 25 year anti-corrosion guarantee on all finishes and 10 year mechanical guarantee. Meets the requirement of ADQ.

SPECIAL FEATURES SUMMARY

- MANUFACTURED IN 304 STAINLESS STEEL GIVING ULTIMATE CORROSION RESISTANCE
- SUPERIOR QUALITY AND DESIGN FOR PRODUCT LONGEVITY
- TS007 ACCREDITED ALLOWING A 1 STAR CYLINDER TO BE FITTED AND STILL ACHIEVE THE REQUIREMENT OF DOCUMENT Q
- INCORPORATES PATENTED SPRING CASSETTE WHICH ELIMINATES 'DROOPING HANDLE' EFFECT
- AVAILABLE IN A FULL CHOICE OF FINISHES INCLUDING GOLD, CHROME, BRUSHED STAINLESS, WHITE AND BLACK
- GUARANTEE** 25 YEAR ANTI-CORROSION AVAILABLE ON ALL FINISHES
- GUARANTEE** 10 YEAR MECHANICAL

ENSURE YOU'RE SECURE WITH COMPOSITE DOORS

We supply a 'split spindle' option with every door which further enhances security. The composite door then locks on the latch as soon as the door is shut and requires a key to unlock it from the outside. We can also offer other composite door furniture as an alternative if required.









^{**} Guarantee subject to correct installation and maintenance



5 STAR SECURITY PERFORMANCE FROM TRUEDOR WITH THE KINETICA 3 STAR CYLINDER

£5,000 ANTI-BURGLARY GUARANTEE

PLEASE REGISTER YOUR DETAILS ONLINE. www.uapcorporate.com/register

Enhance the security of your Truedor by upgrading to the Truedor Secured by Design approved UAP Kinetica Kitemarked high security 3 Star Cylinder, together with the standard 2 Star high security door handle. The cylinder is designed and tested to ensure that if it is attacked from the outside it can still be opened from inside, ensuring that the door will continue to be secure and safe to use and will function as normal for the homeowner.

The 2 Star high security door handle is designed to protect the cylinder from attack and provides a visible and obvious deterrent to potential intruders.





52



- USES A STANDARD KEYWAY -REPLACEMENT KEYS CAN BE READILY CUT
- PATENTED ANTI-BUMP TIMING PIN SYSTEM
- 3 ANTI-PICK PINS PER SIDE
- COMES WITH 3 KEYS AS STANDARD
- PATENT APPLIED FOR ANTI SNAP SOLUTION
- PATENT APPLIED FOR ANTI TILT MECHANISM





- THE TRUEDOR XTR RANGE OF PAS24:2012 COMPLIANT Doorsets are suitable for meeting approved Document Q of Building regulations
- THE TRUEDOR XTR PAS24:2012 COMPLIANT DOORSETS ARE SUITABLE FOR MEETING THE REQUIREMENT IN SCOTLAND UNDER CLAUSE 4.13.1 A) AND B)
- IN ORDER TO MEET ADQ IN WALES YOU WILL NEED TO ORDER FROM THE TRUEDOR HTR TRUEDOR SECURED BY DESIGN RANGE

SECURED BY DESIGN

Includes the full range of Truedor security features and the Trojan TS008 Unicorn letter plate.

SECURED BY DESIGN (SBD) IS THE UK POLICE FLAGSHIP INITIATIVE SUPPORTING THE PRINCIPLES OF DESIGNING OUT CRIME

Secured by Design is a crime prevention initiative operated by the Police Services of the United Kingdom, which aims to utilise design principles and products in the build environment that reduce the risk of crime by combining minimum standards of physical security and proven principles of natural surveillance and defensible space. Independent research has shown that these principles can lead to a reduction in crime of up to 75%.

SECURED BY DESIGN LICENSED PRODUCTS

Essential to the SBD scheme are Licensed Products which are successfully tested to meet the relevant Police Preferred Specifications.

FEATURES AND BENEFITS

- MANY TRUEDOR DOORS CAN BE UPGRADED TO SECURED BY DESIGN
- MEETS PAS24:2016 CERTIFICATION
- COVERED BY INDEPENDENT THIRD PARTY PRODUCT CERTIFICATION VIA THE PRESTIGIOUS BSI KITEMARK SCHEME
- 3 STAR SECURITY AS STANDARD, MEETING DOCUMENT Q
- LAMINATED GLASS
- SECURITY GLAZING CASSETTE
- GRP DOOR SKINS ARE THICKER THAN MOST COMPETITORS and have passed security cutting tests
- HIGH SECURITY LETTERPLATE. DOOR CHAIN AND EYEVIEWER
- SECURE BOLT THROUGH FURNITURE
- ELECTRIC LOCK OPTIONS AVAILABLE
- STEEL REINFORCED PVCU FRAMES
- AVAILABLE FOR COMMUNAL ENTRANCE DOORS
- SIDELIGHT OPTIONS AVAILABLE



Secured by Design



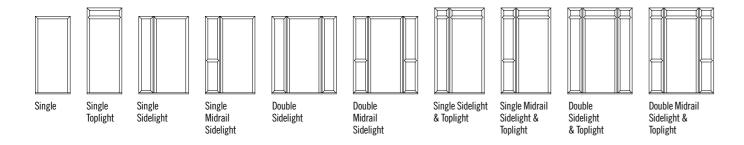


53





FRAME OPTIONS



FRAME DETAILS

MAXIMUM & MINIMUM SIZES	FOILED FRAME STAN (Internal white only						
SINGLE DOORSETS	LOW ALUMINIUM Threshold		4 SIDED PVCU FRAME		FRAME		
	No Sill	Standard PVCu Sill	No Sill	Standard PVCu Sill	~	DDOWN	ANTUS
Min Height (mm) Max Height (mm)	1924 2072	1954 2102	1953 2101	1983 2131	DOOR	BROWN Black	ANTHR GR
STANDARD DOOR Min Width (mm) Max Width (mm)	836 1002	836 1002	836 1002	836 1002	-	WOODSTAIN (COLOUR
REMBRANDT DOOR Min Width (mm) Max Width (mm)	883 1002	883 1002	883 1002	883 1002	FRAME		
NARROW DOORS (TR36 TR80) Min Width (mm) Max Width (mm) W AVAILABLE IN WHITE ONLY	774 850	774 850	774 850	774 850	DOOR	ROSEWOOD	GOL O#

NDARD COLOURS y. Hinged open in only)



IRS (Internal colour matched or white)



ASSUMPTIONS

- 1. The above is for the Spectus Elite 70 PVCu section only.
- 2. As we are constantly working to improve our products, these sizes may change.
- 3. Sizes are given for guidance only.
- 4. Certain designs do differ from this so please check before ordering.

Due to the difference of materials we cannot guarantee an exact match in colour or texture of

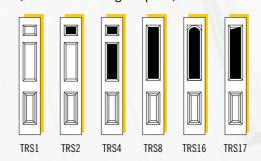
stained or painted doors to these foiled frames.

SIDEPANELS & TOPLIGHTS

For added individuality or to replace your doorset like for like, we offer fully glazed sidelights or toplights, or composite sidepanels to match the door. These are all available as single or as a pair in a variety of styles.

MATCHING SIDEPANELS

(438mm including couplers)



Available as Secured by Design, see page 53 for more details.







TOPLIGHT

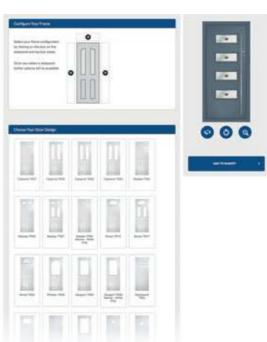
FRAME OPTIONS SIDEPANELS & TOPLIGHTS DOUBLE COMPOSITE SIDEPANELS



Our fantastic on-line door designer allows you to design your door prior to ordering and to visualise how your home will look with your brand new Truedor fitted.

Visit: www.truedor.co.uk

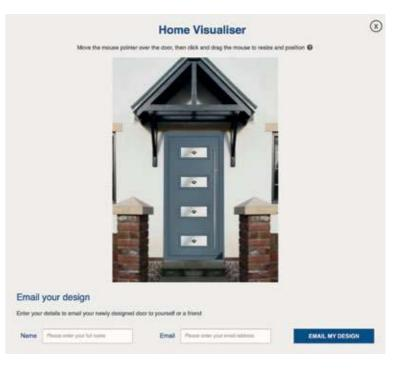
- 1. Design your Truedor
- 2. Take a picture of your own home and upload it
- 3. Use our on-line visualiser to see how your home will look with your chosen door fitted



56








57

"MAN NEEDS COLOUR TO LIVE; IT'S JUST AS NECESSARY AN ELEMENT AS FIRE AND WATER" FERNAND LÉGER			CHARTWELL GREEN	LARKSPUR BLUE	WILLOW	PURPLE VIOLET	WATER BLUE	PIGEON
ROSEWOOD	JET BLACK	STEEL BLUE	WINE RED	CREAM	SLATE GREY	Truedor A COLOUR FOR EVERYONE		PASTEL ORANGE
GOLDEN OAK	PINE GREEN	SIGNAL RED	CAMOUFLAGE BEIGE	ANTHRACITE GREY	SILVER GREY	SIGNAL YELLOW	PEBBLE GREY	MIDDLE SKY
	HERITAGE BESPOKE COLOURS COLOURS	TRAFFIC WHITE	BRUNSWICK GREEN	DESERT SAND	BROWN BLACK For use with Brown Black Frame	DEEP LAKE	VIVACIOUS	LIVING CORAL





www.truedor.co.uk

IG DOORS LTD

Lon Gellideg
Oakdale Business Park
Blackwood
NP12 4AE
t: 01495 368 240
e: hello@truedor.co.uk

